

# **C**LLEGENavigator

#### Fox Valley Technical College

1825 N Bluemound Dr, Appleton, Wisconsin 54912-2277

General information: (920) 735-5600
Website: www.fvtc.edu/
Type: 2-year, Public

Awards offered:

Less than one year certificate
One but less than two years certificate
Associate's degree
Two but less than 4 years certificate

Campus setting: Suburb: Midsize

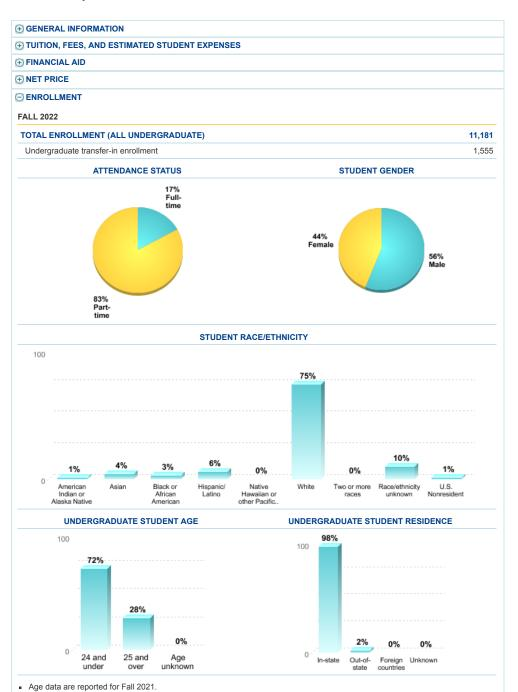
Campus housing: No

Student population: 11,181 (all undergraduate)

Student-to-faculty ratio: 10 to 1



IPEDS ID: 238722 OPE ID: 00974400



UNDERGRADUATE DISTANCE EDUCATION STATUS

• Residence data are reported for first-time degree/certificate-seeking undergraduates.

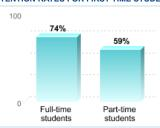
#### ADMISSIONS

#### RETENTION AND GRADUATION RATES

#### FIRST-TO-SECOND YEAR RETENTION RATES

Retention rates measure the percentage of first-time students who return to the institution to continue their studies the following fall.

#### RETENTION RATES FOR FIRST-TIME STUDENTS



Percentage of Students Who Began Their Studies in Fall 2021 and Returned in Fall 2022

#### OVERALL GRADUATION RATE AND TRANSFER-OUT RATE

The overall graduation rate is also known as the "Student Right to Know" or IPEDS graduation rate. It tracks the progress of students who began their studies as **full-time**, **first-time degree- or certificate-seeking students** to see if they complete a degree or other award such as a certificate within 150% of "normal time" for completing the program in which they are enrolled.

Some institutions also report a transfer-out rate, which is the percentage of the full-time, first-time students who transferred to another institution without completing at the current institution.

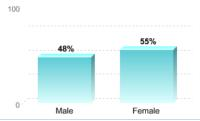
Note that not all students at the institution are tracked for these rates. Students who have already attended another postsecondary institution, or who began their studies on a part-time basis, are not tracked for this rate. At this institution, 5 percent of entering students were counted as "full-time, first-time" in 2022.

#### OVERALL GRADUATION AND TRANSFER-OUT RATES FOR STUDENTS WHO BEGAN THEIR STUDIES IN FALL 2019



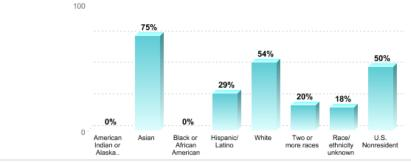
Percentage of Full-time, First-Time Students Who Graduated or Transferred Out Within 150% of "Normal Time" to Completion for Their Program

#### **OVERALL GRADUATION RATE BY GENDER**



Percentage of Full-time, First-time Students Who Began Their Studies in Fall 2019 and Graduated Within 150% of "Normal Time" to Completion for Their Program

#### **OVERALL GRADUATION RATE BY RACE/ETHNICITY**

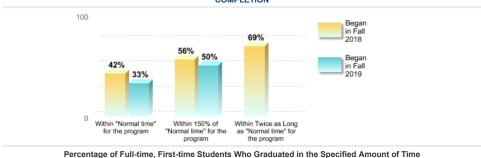


Percentage of Full-time, First-time Students Who Began Their Studies in Fall 2019 and Graduated Within 150% of "Normal Time" to Completion for Their Program

#### **GRADUATION RATES BY TIME TO COMPLETION**

Graduation rates can be measured over different lengths of time. "Normal time" is the typical amount of time it takes full-time students to complete their program. For example, the "normal" amount of time for many associate's degree programs is 2 years. Not all students complete within the normal time, so graduation rates are measured by other lengths of time as well, including "150% of normal time" (e.g., 3 years for a 2-year program) and "200% of normal time," or twice as long as the normal time (e.g., 4 years for a 2-

## GRADUATION RATES FOR STUDENTS WHO BEGAN THEIR PROGRAM IN FALL 2018 OR FALL 2019, BY TIME TO COMPLETION



- **① OUTCOME MEASURES**
- PROGRAMS/MAJORS
- **⊕ SERVICEMEMBERS AND VETERANS**
- **VARSITY ATHLETIC TEAMS**
- ACCREDITATION
- **① CAMPUS SECURITY AND SAFETY**
- **① COHORT DEFAULT RATES**

English | Español | Search Plug-in

College Navigator Home | College Costs | Prepare | Financial Aid | Careers

### NCES National Center for Education Statistics IES

Explore the Institute of Education Sciences

Home Publications Data Funding

NCEE NCER **NCES** About Publications School Search News Kids' Zone NCSER

IES Policies and Standards

**ED Data Inventory** IES Diversity Statement NCES Statistical Standards Peer Review Process

Privacy and Security Policies Public Access Policy

Contact Us

**U.S.** Department of Education

Additional Resources

Organizational Chart